



**ALLURE BORN TO DRIVE** 



# **BOLD ELEGANCE**

The power and appeal of the PEUGEOT 508 GT Plug-In Hybrid (PHEV) is instantly unmistakable and available as a spacious Sportswagon or stylish Fastback.

With their low-slung bodies, tautly drawn lines and muscular, steely style, the PEUGEOT 508 GT PHEV Fastback & Sportswagon possess a sleek and innovative spirit.

Their refined designs also boast premium GT detailing and the latest-generation PEUGEOT lighting signature.

Inside, the sophisticated styling continues with a beautifully appointed interior cabin featuring contemporary materials and truly opulent seating trimmed in high-grade full grain Nappa leather<sup>1</sup>.

<sup>1.</sup> Leather appointed seats are a combination of genuine leather & synthetic materials for durability and are not wholly leather.

### **DESIGN & TECHNOLOGY**



### PEUGEOT i-Cockpit™

Take the controls in the PEUGEOT i-Cockpit™ and experience the very latest in car interior design, with a compact multi-function steering wheel, configurable 12.3" head-up digital instrument panel and 10" high definition touchscreen - all ensuring that any journey, no matter the distance will be a delight.



#### STAY CONNECTED

Replicate your Apps on the 10" HD capacitive touchscreen using Apple CarPlay® & Android Auto™1. Travel with complete peace of mind with connected navigation equipped with voice recognition, as well as the ability to locate charging points compatible with the PEUGEOT 508 Plug-In Hybrid.



#### **CLEVER STORAGE**

Numerous intelligent storage spaces are laid out around the cabin. At the front, door pockets combine with a wealth of storage in and around the centre console. While the rear passengers' items are also within easy reach.





### PLUG-IN HYBRID TECHNOLOGY



#### e-EFFICIENT AUTOMATIC


The PEUGEOT 508 GT Plug-In Hybrid is equipped with the new electrified Efficient Automatic 8 speed Transmission (e-EAT8) offering rapid and smooth gear shifts, with the option to manually change gear using the paddles mounted on the steering column.



#### PLUG-IN HYBRID MOTOR

The plug-in hybrid motor provides a powerful, fluid and efficient driving experience in all conditions. Enjoy the versatility of all-electric mode for a silent performance with reduced vibrations & sharp acceleration, thanks to instant motor torque.

The 1.6-litre engine produces a combined 165kW for a rewarding & stimulating driving experience.



#### LITHIUM-ION BATTERY

The 300V high-voltage battery is the Lithium-ion type and is conveniently located under the rear seats to preserve cabin and cargo space.

The battery comes with an 8-year or 160,000 km warranty.1

### CHARGING YOUR PEUGEOT PLUG-IN HYBRID

Whether home charging or public charging, your PEUGEOT plug-in hybrid is designed to make life easy and to keep you mobile wherever you are.



#### PRIVATE CHARGING

A Wallbox is PEUGEOT'S recommendation for optimum charging at home.

This method will efficiently charge your vehicle in just a few hours.



#### PUBLIC CHARGING

Utilising the expanding network of public infrastructure is an easy way to top-up range on the go, with many easy to use apps available on your smart phone to easily identify the closest location.



#### MYPEUGEOT APP

Use the MyPeugeot app to access your owner's handbook online, check servicing & maintenance schedules, as well as monitoring fuel tank levels and odometer readings.

It's also perfect for trip planning - sending that information to your car's built-in navigation - or checking where you parked.



### **DRIVING RANGE**

Enjoy travelling both short and long distances in your PEUGEOT plug-in hybrid, including a driving range of up to 55km WLTP<sup>1</sup> in 100% electric driving mode.

Tips to help optimise the driving range of your PEUGEOT:

#### THE POWER INDICATOR

Monitor energy consumption in real time, using the indicator on your dashboard, for efficient management of your vehicle's driving range.

#### REGENERATIVE BRAKING

When you release the accelerator the electric motor act as a generator, slowing the vehicle and recharging the battery.

1. Figure based on WLTP (Worldwide Harmonised Light Vehicle Test Procedure) static laboratory combined average city and highway cycle test, which measure, energy consumption, range and emissions in passenger vehicles, figures stated for the purposes of comparison amongst vehicles tested to the same technical procedures only. Actual real world range results will vary depending on a combination of factors including but not limited to load, driving style, type of journey, vehicle configuration, battery age and condition, use of vehicle features (such as heating and air conditioning), as well as operating, environmental and climate conditions.



# BESPOKE SEATING COMFORT

Sumptuous, wraparound driver and passenger seats of full grain Nappa leather¹ impart optimum comfort — with superior ergonomics, multi-point electric adjustment, a multi-point massaging system, driver seat memory and heating in the base and lower back rest.


While Active Suspension allows the driver to control suspension by selecting normal, comfort or sport mode.

# PERFECT SOUND

The sophisticated system from premium French Hi-Fi producers FOCAL® boasts pure and detailed sound reproduction for those seeking leading-edge sound quality.

Equipped with ten speakers and the finest acoustics technologies, the PEUGEOT 508 GT offers crystal clear sound.

<sup>1.</sup> Leather appointed seats are a combination of genuine leather  $\delta$  synthetic materials for durability and are not wholly leather.





### **SAFETY**



#### LIGHTS

The distinctive front light signature consists of Full LED headlamps with automatic elevation correction, LED front indicators and static cornering lights meaning you see and are visible all the time, for optimised driving conditions and safety.

The rear is equipped with LED signature 'Claw Effect' lights that adjust automatically according to the light conditions, ensuring you more visibility.



#### SAFETY TECHNOLOGY

Featuring an extensive range of technological equipment, the PEUGEOT 508 is fitted with the brand's latest -generation Advanced Driver Assistance Systems that reinforce safety, including Highway Positioning Assist with Lane Keeping Assist, Blind Spot Detection & Advanced Autonomous Emergency Braking.



# SEMI-AUTONOMOUS DRIVING

Using the Adaptive Cruise
Control system with Stop & Go
function combined with Lane
Positioning Assist, your car's
speed automatically adapts
to that of the car ahead. This
keeps the car in the driver's
chosen position, while also
maintaining your trajectory on
the road with minimal input.

### PAINT FINISHES



INK BLUE



ELIXIR RED<sup>1</sup>



PLATINUM GREY<sup>1</sup>



NERA BLACK<sup>1</sup>



HURRICANE GREY1



PEARLESCENT WHITE1

### WHEELS



18" Sperone Two tone finish diamond cut alloy wheels (Standard on GT PHEV)


## DIMENSIONS (mm)

### PEUGEOT 508 GT PLUG-IN HYBRID FASTBACK





### PEUGEOT 508 GT PLUG-IN HYBRID SPORTSWAGON







**SAFETY & SECURITY** 

# **EQUIPMENT**

- STANDARD
- O OPTIONAL
- UNAVAILABLE









Seat belt unfastened audible & visual alert while moving



ASTBACK	GT SPORTS
PHF\/	WAGON PHE

	PHEV	VVAGON PHEV
SAFETY & SECURITY		
Autonomous Emergency Braking (AEB)	•	•
Forward Collision Warning	•	•
In-crash braking (multi collision braking)	•	•
Automatic hazard light activation upon heavy brake application	•	•
Anti-lock Braking System (ABS)	•	•
Emergency Braking Assistance (EBA)	•	•
Electronic Braking Distribution (EBD)	•	•
Electronic Stability Programme (ESP)	•	•
Blind Spot Detection (BSD)	•	•
Lane Departure Warning (LDW) with unmarked road edge detection	•	•
Active Lane Following Assist (semi-autonomous driving)	•	•
Advanced Driver Attention Alert (DAA3)	•	•
Distance Alert System	•	•
Traffic sign recognition	•	•
Speed limit recommendation	•	•
Adaptive cruise control with Stop & Go function	•	•
Speed limiter function	•	•
Child lock functionality on rear doors 8 windows	•	•
Outer rear seats (x2) with ISOFIX mounting points including (x3) top tether rear seats	•	•
Automatic door locking when driving off	•	•
Deadlocking	•	•
Electronic code immobiliser	•	•
Front & rear three-point retractable with pretensioners & force limiters	•	•

Front Airbags: Driver & front passenger	•	•
Side Airbags: Driver & front passenger	•	•
Tyre under-inflation detection	•	•
COMFORT & CONVENIENCE		
Comfort, Electric, Hybrid & Sport drive modes	•	•
Adaptive suspension system	•	•
PEUGEOT i-Cockpit™ driver layout	•	•
Configurable 12.3" digital driving cockpit	•	•
Compact sports steering wheel	•	•
Multifunction trip computer	•	•
External temperature gauge	•	•
Front & rear parking sensors	•	•
180° colour reversing camera with top down view	•	•
Semi Automatic Parking Assist	•	•
Electric parking brake	•	•
Push Button Start	•	•
Keyless entry	•	•
Remote central locking	•	•
Automatic dual zone climate control air conditioning	•	•
Rear centre console ventilation system	•	•
Allergen, dust & pollen filter	•	•
Frameless auto-dimming rear view mirror	•	•



# **EQUIPMENT**

- STANDARD
- O OPTIONAL
- UNAVAILABLE



GT FASTBACK PHEV



GT SPORTS-WAGON PHEV





COMFORT & CONVENIENCE		
Electric power steering with height & reach adjustable steering column	•	•
Fixing rings (x4) in load area	•	•
Mode 2 type 2 cable for vehicle battery charging	•	•
PEUGEOT storage bag for charging cable	•	•
Rear coat hooks (x2)	•	•

IN CAR ENTERTAINMENT & COMMUNICATION		
10" High Definition capacitive central touch-screen	•	•
3D Satellite Navigation	•	•
Wireless Smartphone Charging	•	•
12V sockets (x2)	•	•
USB sockets (x2 front & x2 rear)	•	•
FM & DAB (Digital Audio Broadcasting) Radio	•	•
Bluetooth® phone connectivity	•	•
Apple CarPlay® & Android Auto™ connectivity¹	•	•
Voice recognition	•	•
myPeugeot App (downloadable from App store)	•	•
FOCAL® premium 10 speaker Hi-Fi system: 4 woofer speakers, 4 tweeter speakers, 1 central speaker, 1 sub-woofer & one 12-way, 8 channel, 690 watt amplifier	•	•

INTERIOR FEATURES		
Blue ambient lighting to front door panels, storage, footwells & cupholders	•	•
LED interior lighting	•	•

	PHEV	VVAGON PHEV
INTERIOR FEATURES		
Illuminated glove box	•	•
Front footwell LED lighting	•	•
Illuminated vanity mirrors	•	•
Carbon effect interior trim	•	•
Stainless steel front door sill scuff plates	•	•
Multi-function full grain leather steering wheel with 'Aikinite' copper stitching $\&$ GT badging	•	•
Central front armrest with storage compartment	•	•
Front central console with two cup-holders	•	•
Rear armrest with ski flap & two cupholders	•	•
Front & rear carpet mats	•	•
Premium Mistral Black interior roof lining	•	•
Driver's foot rest	•	•
Chrome trimmed sport foot pedals	•	•

EXTERIOR FEATURES		
Twin chrome exhaust pipes	•	•
Rear lower diffuser in Nera Black	•	•
Motorised electric tailgate with foot sensor	•	•
Nera black door mirror shells	•	•
Auto-dipping in reverse door mirrors	•	•
Heated door mirrors	•	•
Power-folding door mirrors	•	•
Body coloured exterior door handles	•	•

PEUGEOT 508 PHEV - EQUIPMENT & TECHNICAL SPECIFICATIONS

<sup>1.</sup> Compatible Apple® or Android™ device required.

**EXTERIOR FEATURES** 

Panoramic opening glass roof

Door mirror mounted LED projection puddle lights Electrochrome exterior side mirrors (auto dimming)

One-touch electric windows with pinch protection

18" Sperone two tone diamond cut alloy wheels

Full privacy glass rear side & rear windows



# **EQUIPMENT**

STANDARD

O OPTIONAL

'GT' badging 'Hybrid' badging Body coloured roof

Roof rails

Tyre repair kit

UNAVAILABLE











GT FASTBACK PHEV	GT SPORTS- WAGON PHEV
•	•
•	•
•	•
•	•
•	•
•	•
•	•

EXTERIOR LIGHTING & VISIBILITY		
Full LED adaptive headlights	•	•
Auto Highbeam function	•	•
Automatic dusk sensing headlights	•	•
'Guide me home' headlight function	•	•
LED sequenced unlock/lock pattern	•	•
LED daytime running lights with integrated fog light function	•	•
Adaptive rear lighting system	•	•
Rear LED PEUGEOT signature 'Claw Effect' lights with daylight function	•	•
Automatic rain-sensing flat blade wipers with integrated wash function	•	•
Heated rear windscreen & wiper blade	•	•

	PHEV	WAGON PHEV
SEATING		
1/3 - 2/3 folding rear seat	•	•
Driver & front passenger seat adjustable cushion nose	•	•
Map pockets on front seat backs	•	•
Driver seat position x2 memory function	•	•
Driver & front passenger heated seats	•	•
Driver & front passenger seat multi-point massage function	•	•
Electric (8 way) driver's seat with (x2) memory setting, fore/aft adjustment, backrest adjustment, height adjustment, and seat angle adjustment	•	•
Electric (8 way) front passenger seat with fore/aft adjustment, backrest adjustment, height adjustment, and seat angle adjustment	•	•
Driver & front passenger seat electric lumbar adjustment	•	•
Nappa 'Mistral' full grain leather seat trim with 'Aikinite' copper doulbe top stitch <sup>1</sup>	•	•

<sup>1.</sup> Leather appointed seats are a combination of genuine leather & synthetic materials for durability and are not wholly leather.



# TECHNICAL SPECIFICATIONS

STANDARD

O OPTIONAL

- UNAVAILABLE





FASTBACK

GT SPORTS-WAGON PHEV

1.6 litre turbo hybrid	1.6 litre turbo hybrid
4	4
1598	1598
133 @ 6000	133 @ 6000
300 @ 3000	300 @ 3000
	hybrid 4 1598 133 @ 6000

ELECTRIC MOTOR				
Electric motor (integrated with the e-EAT8 gearbox)	1 at the front			
Maximum power (kW @ rpm)	81 @ 2500			
Maximum torque (Nm @ rpm)	320 @ 500 - 2500			
Battery	Li-ion			
Battery warranty	8 year traction battery warranty			
Battery Capacity (kWh)/Battery Power (kW)	11.8 / 80			
On Board Charger (kW)	3.7			
WLTP tested electric only range (km) <sup>1</sup>	55			

COMBINED PERFORMANCE (Petrol engine & electric motor)			
Maximum power (kW)	165	165	
Maximum torque (Nm)	360	360	

TRANSMISSION	
Туре	Electronic 8-speed Efficient Automatic Transmission (eEAT)

	GT FASTBACK PHEV	GT SPORTS- WAGON PHEV
PERFORMANCE		
Maximum speed (km/h)²	250³	250³
Acceleration 0-100km/h (sec)	8.3	8.3

WHEELS & TYRES		
Wheel diameter	235/45 R18	235/45 R18
Space saving spare wheel	Tyre repair kit	Tyre repair kit

BRAKES		
Front	Ventilated disc	Ventilated disc
Rear	Rear discs	Rear discs

WEIGHTS (kg)		
Gross vehicle mass	2270	2290
Tare weight	1695	1720
Maximum towing weight - braked trailer	1330	1340
Maximum towing weight - unbraked trailer	745	745

<sup>1.</sup> Figure based on WLTP (Worldwide Harmonised Light Vehicle Test Procedure) static laboratory combined average city and highway cycle test, which measure, energy consumption, range and emissions in passenger vehicles, figures stated for the purposes of comparison amongst vehicles tested to the same technical procedures only. Actual real world range results will vary depending on a combination of factors including but not limited to load, driving style, type of journey, vehicle configuration, battery age and condition, use of vehicle features (such as heating and air conditioning), as well as operating, environmental and climate conditions. 2. Driver only. 3. In sport mode, 133km/h in electric mode.

**EXTERNAL DIMENSIONS** (mm)



# TECHNICAL SPECIFICATIONS

STANDARD

O OPTIONAL

Length
Width
Height
Wheelbase

- UNAVAILABLE



2800



2800

PHEV	VVAGUN PHEV
4750	4790
1860	1860
1410	1410

BOOT VOLUME (L)	-	
Boot volume with seats in place	487	530
Boot volume to roof height rear seats folded	1537	1780

CONSUMPTIONS & EMISSIONS <sup>1</sup>		
Combined Cycle (L/100km)	1.5	1.5
CO² emissions (g/km)	34.2	34.2
Fuel tank capacity (L)	43	43

<sup>1.</sup> Fuel consumption results are based on WLTP or NEDC standard test procedure to provide customers with a basis for comparison of the performance of vehicles in accordance with ADR 81/02 only. No test can simulate all 'real world' driving conditions. Actual on-road fuel consumption is will vary due to factors such as traffic conditions, vehicle conditions and load, fuel quality and how the vehicle is driven. More information at www.greenvehicleguide.gov.au.



# PEUGEOT 508 PHEV

508 HYBRID











